

elisir.cal 1060

Model Code F2289

revision 00 of 23-03-16 (the present replaces any previous versions)

Designer: centro studi interno

Structure: pinewood, beech-wood, multilayer and plywood covered with

polyurethane foam.

Spring system: elastic webbing.

Seat Padding: seat cushions in ecologic polyurethane foam and memory foam sheet, covered with 100% polyester layer.

Back Padding: ecological polyurethane foam covered with 100% polyester padding.

Arm Interior: armrest cushions in mollapiuma (feather mix and synthetic fibrefill).

Removability: not available. Loose seat cushions and armrests.

Sewing: leather covers feasible with contrast stitching in the colors available; cuts and sewing vary on microfiber (or fabric) covers. The model features a decorative stitch (embroidery stitch n° 1_1 AGO/needle) on the cushions.

Mechanisms: the model is equipped with manually liftable headrests. The height of the model with lifted headrests is 96 cm.

Standard feet: PM1001, in mocha painted metal, h.17 cm, also available with shiny finish.





Density of seat and back				
Markets	Seat	Back		
1	35 Medium	23		
D - NL - CH				
USA - California				
GB	35 fire retardant	25 fire retardant		
Others	35 Medium	23		

Note: when no values/contents are specified in the chart, please refer to 'Others' field/area.

Coverings				
	suggested	not suggested	not possible	
thick leathers	✓			
thin elastic leathers	✓			
natural leathers	✓			
fabric*	✓			
microfibre*	✓			
leather + split	✓			
DeLuxe			✓	
multi colour			✓	
multi-category				

Please note: for not removable models, only one colour fabric covers are available

multi covering

Multicovering / Components / Optional vers.



N.1_1AGO Feet



PM1001 Ottoman



With the reservation of carrying for production purposes and without advanced notices modifications on the materials, coverings and dimensions of the product as indicated in the relevant specification. The given dimensions and volume are of indicative value being subject to the production process tolerances.



^{*} fabrics and microfibers are not available for the U.K. market

elisir.cal 1060



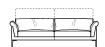
L Length - H Height - D Depth - SH Seat Height - SD Seat Depth Dimensions refer to maximum sizes of the version with closed mechanism (where available).













dime	

Description



L 190 H71 D107 SH45 SD60 200

L 210 H71 D107 SH45 SD60 240 2 1/2 seater

L 230 H71 D107 SH45 SD60 300 ater 3 seater















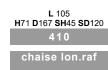
L 185 H71 D107 SH45 SD60 2 5 1



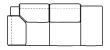



L 205 H71 D107 SH45 SD60 31 0 1right arm facing











L 242 H71 D107 SH45 SD60 0 4 3

sq.cor.chr.sq.mer. rig.fac. L 242 H71 D107 SH45 SD60 0 4 4

sq.cor.chr.sq.mer.left



